Tuberculosis (TB)

IN SOUTH CAROLINA, 2024



Total Annual Cases, by Gender

83 total cases 50 males 33 females

% of TB Cases, U.S.-Born versus Non-U.S. Born

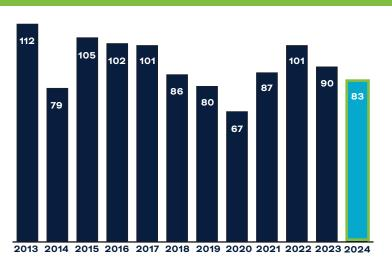
U.S. Born 49% 51%

% of TB Cases, by Ethnicity

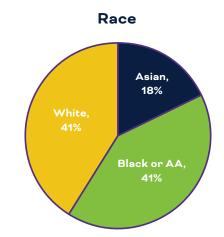
Hispanic or Latino 28%

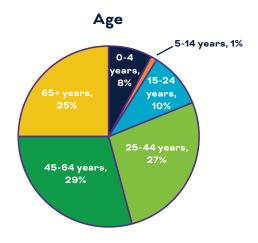
Not Hispanic or Latino 72%

SC TB Cases, 2013-2024



Demographics





of Cases per County, 2024

